

Quick reference guide CROP SPRAYING





PREPARING THE TREATMENT

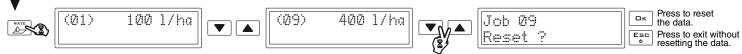
Job selection

 Γ From the Spraying Menu, press key and hold to select spraying job.



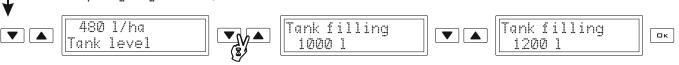
2 Reset total counters

 $oldsymbol{\Gamma}$ From the Spraying Menu, press key and hold to select spraying job.



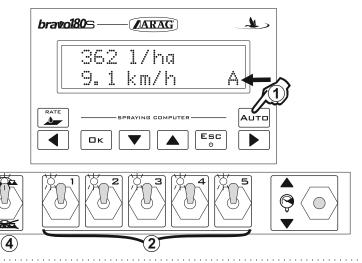
3 Tank Filling

From the Spraying Menu, press to select the value to be set.



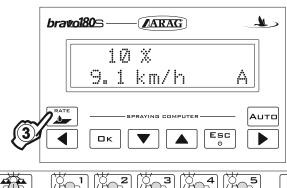
USE

1 Automatic treatment control



- 1 Press to enable automatic mode
- (2) Turn ON/OFF the section valves required
- (3) Drive to the start of the field
- (4) Set the main control switch up
- (5) Run the treatment

2 Temporary variation in rate



- Press the switch up to increase the delivery
 - Press the switch down to decrease the delivery value
- (3) Press to reset the rate variation percentage

